

LEVI'S USA WOMEN JEANS STYLES ANALYSIS JULY 2024

(ONLINE RETAIL ONLY)



DENIMSANDJEANS.IN



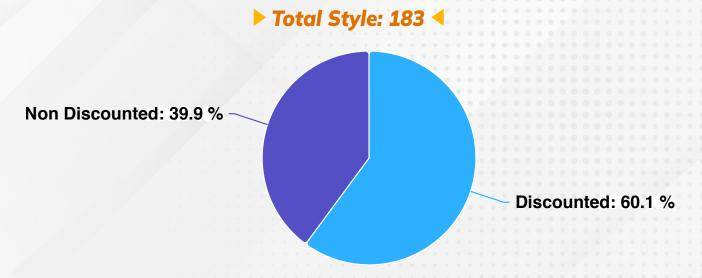






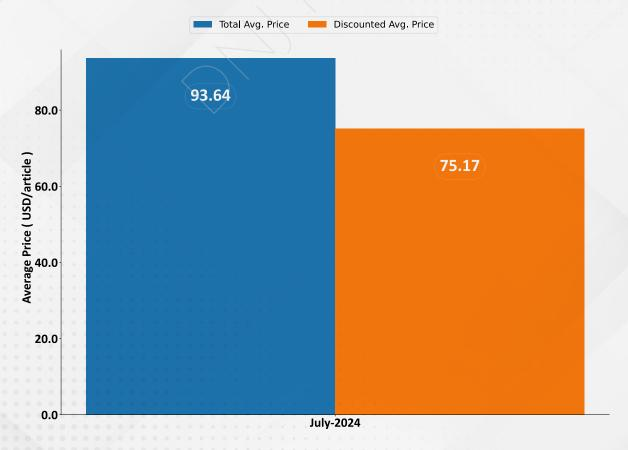
/denimsandjeans





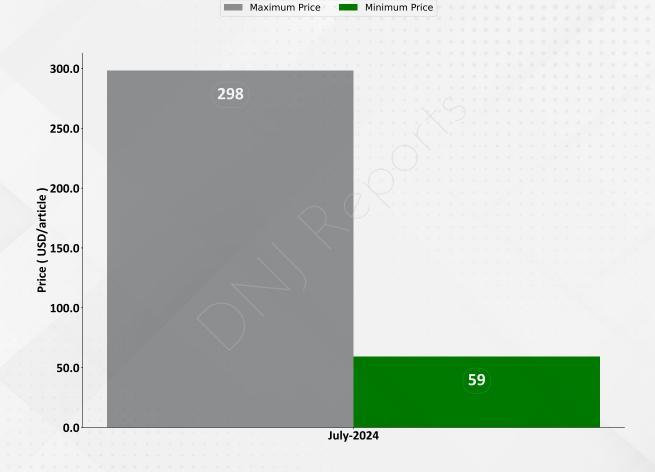
The **pie chart** shows the **percentage** of **women's Levi's jeans styles** on **discount** for the month of **July 2024**.





The accompanying **graph** illustrates the **average price** trajectory of **Levi's women's jeans** in **July 2024**, highlighting the impact of **discounts** on **pricing**.





The **graph** highlights the **maximum and minimum prices** for **Levi's women's jeans** in the **month** of **July 2024**.

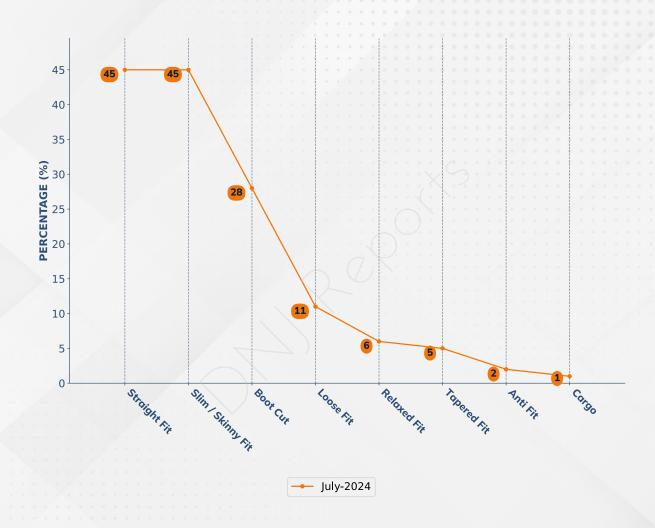
Fabric Compositions In Women's Jeans Styles

Fabric_Composition	No of Products	% of Total Styles
100.0% Cotton	43	24.2
81.0% Cotton 18.0% Polyester 1.0% Lycra	11	6.2
80.0% Cotton 19.0% Polyester 1.0% Lycra	9	5.1
99.0% Cotton 1.0% Elastane	8	4.5
95.0% Cotton 5.0% Piw (Post Industrial Waste)	8	4.5
60.0% Cotton 23.0% Ecovero 16.0% Polyester 1.0% Elastane	7	3.9
85.0% Cotton 7.0% Tencel 6.0% Elastomulti- ester 2.0% Lycra	7	3.9
60.0% Cotton 23.0% Ecovero 16.0% Polyester 1.0% Lycra	6	3.4
99.0% Cotton 1.0% Lycra	6	3.4
60.0% Cotton 23.0% Viscose 16.0% Polyester 1.0% Ecovero	6	3.4
76.0% Cotton 23.0% Polyester 1.0% Sorbtek	6	3.4
79.0% Cotton 21.0% Tencel	5	2.8
60.0% Cotton 23.0% Viscose 16.0% Polyester 1.0% Lycra	4	2.2
84.0% Cotton 15.0% Organic_cotton 1.0% Lycra	3	1.7
63.0% Cotton 31.0% Viscose 4.0% Ecovero 2.0% Elastomultiester	3	1.7
81.0% Cotton 18.0% Polyester 1.0% Sorbtek	3	1.7
65.0% Cotton 21.0% Ecovero 7.0% Polyester 5.0% Elastomultiester 2.0% Elastane	3	1.7
73.0% Cotton 26.0% Polyester 1.0% Lycra	2	1.1
70.0% Cotton 20.0% Polyester 8.0% Viscose 2.0% Lycra	2	1.1
97.0% Cotton 3.0% Elastane	2	1.1
99.0% Organic_cotton 1.0% Lycra	2	1.1
85.0% Cotton 13.0% Polyester 2.0% Lycra	2	1.1
67.0% Cotton 32.0% Tencel 1.0% Lycra	2	1.1
78.0% Cotton 21.0% Polyester 1.0% Lycra	2	1.1
100.0% Organic_cotton	2	1.1
84.0% Cotton 15.0% Polyester 1.0% Lycra	2	1.1

Fabric_Composition	No of Products	% of Total Styles
85.5% Cotton 13.5% Polyester 1.0% Lycra	1	0.6
85.0% Cotton 12.0% Polyester 3.0% Elastane	1	0.6
84.0% Cotton 15.0% Organic_cotton 1.0% Elastane	1	0.6
77.0% Cotton 23.0% Tencel	1	0.6
78.0% Cotton 21.0% Polyester 1.0% Elastane	1	0.6
63.0% Cotton 31.0% Viscose 4.0% Polyester 2.0% Lycra	1	0.6
97.0% Cotton 2.0% Elastomultiester 1.0% T-400	1	0.6
85.5% Cotton 13.5% Polyester 1.0% Elastane	1	0.6
100.0% Transitional_cotton	1	0.6
98.0% Cotton 2.0% Elastane	1	0.6
67.0% Cotton 15.0% Organic_cotton 15.0% Polyester 3.0% Elastane	1	0.6
97.0% Cotton 2.0% Polyester 1.0% Elastane	1	0.6
79.0% Cotton 19.0% Polyester 2.0% Elastane	1	0.6
60.0% Organic_cotton 40.0% Viscose	1	0.6
75.0% Cotton 25.0% Tencel	1	0.6
70.0% Cotton 20.0% Polyester 8.0% Ecovero 2.0% Lycra	1	0.6
85.0% Cotton 12.0% Polyester 3.0% Lycra	1	0.6
98.0% Cotton 2.0% Lycra	1	0.6
70.0% Cotton 19.0% Tencel 8.0% Linen 2.0% Elastomultiester 1.0% Lycra	1	0.6
80.0% Cotton 19.0% Polyester 1.0% Elastane	1	0.6
74.0% Cotton 26.0% Tencel	1	0.6
78.0% Cotton 12.0% Tencel 7.0% Elastomultiester 3.0% Lycra	1	0.6

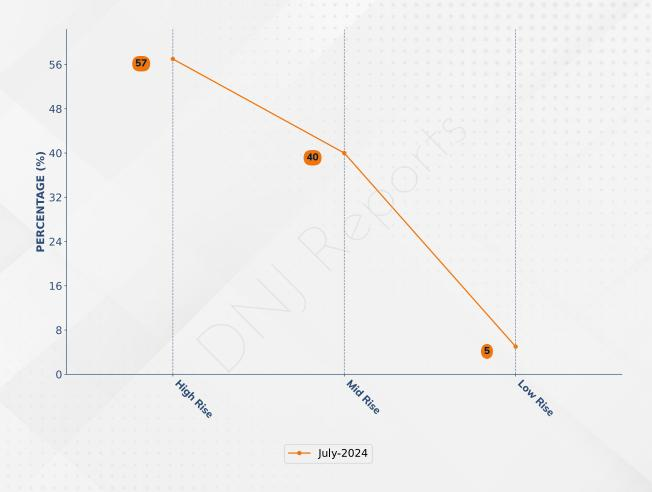
An analysis of the **fabric composition** of **Levi's women's jeans** in **July 2024** reveals valuable information about the materials used. The data indicates that '**100% Cotton**' remains the dominant **composition**, maintaining a significant share of **24%** throughout the **month**. This data is displayed from **178 styles** out of **183** which were having descriptions present.





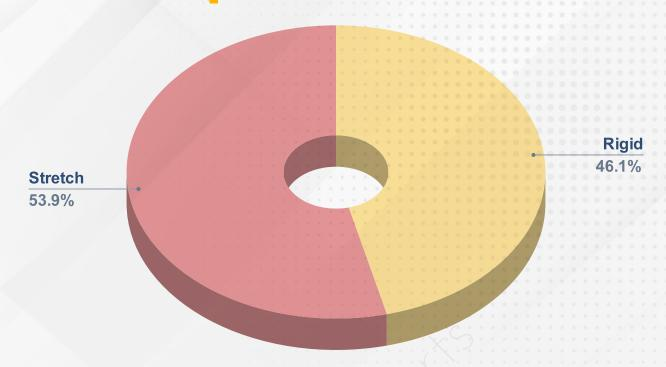
The data on **women's jeans fits** from **Levi's USA** for **July 2024** provides valuable insights into evolving consumer preferences for various **styles**. It's important to acknowledge that fit categories can be overlapping, as a single **style** can combine multiple features (e.g., **slim fit** at the top, flared at the bottom, and high rise).





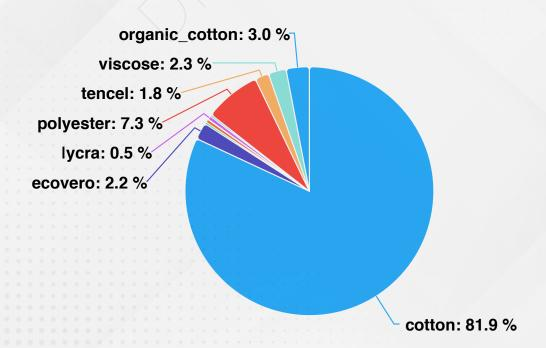
An analysis of the **rises** in **women's jeans styles offered** by **Levi's** in **July 2024** reveals that High **Rise** is the dominant trend, aligning with the latest **denim market** preferences.

STRETCH VS. RIGID - WOMEN'S JEANS STYLES



The pie chart illustrates the percentage distribution of women's jeans by fabric stretch (Rigid and Stretch) for Levi's USA in July 2024.

AVG. MATERIAL % IN WOMEN'S JEANS STYLE (BY WEIGHT)



This **pie chart** presents a breakdown of the **average material composition** across various **styles**, revealing that cotton is the predominant **material**, averaging **81.9%** across **all styles**.

Denimsandjeans publishes specialised deep analytical **reports** from over **150 global brands** and retailers tracked for their online retail every month.

Check out our list of such and other reports
(over 290) from this link

https://www.denimsandjeans.com/subscriber-only-reports-3

These are available to our subscribers.

In case of interest, please contact us at

mktg3@denimsandjeans.com

Thanks

Team Denimsandjeans







2-3 FEBRUARY 2025

#denimsandjeans, #egypt

DNJ Reports